

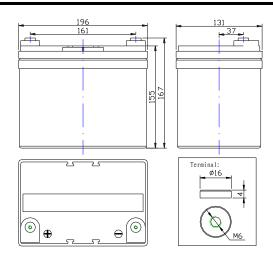
#### **Specifications**

Nor	minal Voltage	12V			
Rated Cap	pacity (20 hour rate)	35AH			
Dimension	Total Height (with terminals)	167mm(6.57 inches)			
	Height	155mm(6.10inches)			
	Length	196mm(7.72inches)			
	Width	131mm(5.16inches)			
	Weight	Approx.11.5kg (25.35Ibs)			

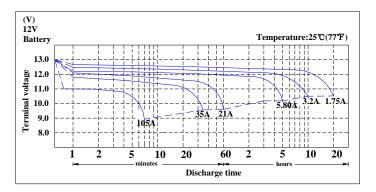
#### **Characteristics**

Con	oity		20 hour ra	35AH					
Capacity 77°F(25°C)		10 hour ra	32AH						
		5 hour ra	29AH						
Internal Resistance			Full charg	9mΩ					
Capacity affected by Temperature (20 hour rate)		104°F(40°C	102%						
		77°F(25°C	100%						
		32℃(0℃)	85%						
		5°F(-15°C)	65%						
Self-Discharge 77°F(25°C)		Capacity a	91%						
		Capacity a	82%						
		Capacity a	64%						
Standard Terminal			M6						
Max. Discharge Current 77°F (25°C)			450A (5s)						
Cranking Performance			Crank 30-sec amps to	230A					
		(3	Cold Cranking Amps (30-sec amps to 7.2V @ 0° F (-18° C)						
R	Reserve Capacity			@ 25Amps	52Min				
(Minutes to 10.5V at 80℉ (27℃)			0°F(27℃)	@ 75Amps	-				
Charging (Constant	Су	cle	Initial Charging Current 7A Or Small 14.5V~14.9V/77°F(25°C)						
(Constant Voltage)	Fle	oat	13.6V~13	~13.8V/77°F(25°C)					

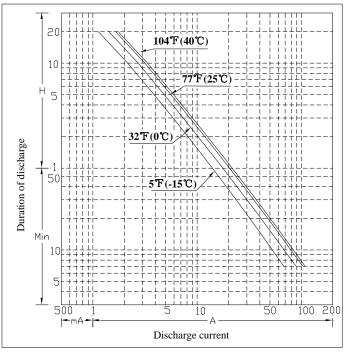
# AGM Technology VRLA Battery



## Discharge characteristics 77°F (25°C)



## Duration of discharge vs. Discharge current



## Constant Current Discharge Rating Amperes @ 77 °F (25°C)

Cut off voltage V/cell	15M	30M	45M	1H	2H	3H	5H	8H	10H	12H	20H	24H
1.75V	48	35	26.3	20.6	10.7	7.9	5.6	3.9	3.2	2.7	1.75	1.51

#### FULLRIVER

#### DC BATTERIES

This information is generally descriptive only and is not intended to make or imply any representation, guarantee or warranty with respect to any cells and batteries. Cell and battery designs/specification are subject to modification without notice. Contact Fullriver for the latest information.